DELABIE

SECURITHERM EP pressurebalancing basin mixer

Ref. 2445LEP

Wall-mounted mixer with swivel spout L .200mm, Hygiene lever L. 150mm

DESCRIPTION

SECURITHERM EP pressure-balancing basin mixer - Ref. 2445LEP

Wall-mounted SECURITHERM pressure-balancing basin mixer. Wall-mounted mechanical mixer with flat swivelling under spout L. 200mm with hygienic flow straightener,

Spout suitable for fitting a BIOFIL point-of-use filter.

Anti-scalding safety: HW flow rate is reduced if CW fails (and vice versa). Stable temperature regardless of flow rate and pressure variations in the system.

Mixer with Securitouch thermal insulation prevents burns. Ø 40mm pressure-balancing ceramic cartridge with pre-set maximum temperature limiter.

Body and spout with smooth interiors and low water volume. Flow rate regulated at 5 lpm.

Chrome-plated brass body.

Hygiene control lever L. 150mm requires no manual contact.

Mixer with 150mm centres supplied with offset STOP/CHECK wall connectors M1/2" M3/4" ideal for hospitals.

Filters and non-return valves.

Recommended installation height: 110 - 200mm above the basin surface. Mechanical mixer ideal for healthcare facilities, retirement and care homes, hospitals and clinics. Mixer suitable for people with reduced mobility.

30-year warranty.

TECHNICAL CHARACTERISTICS

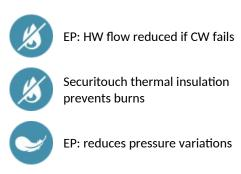
SECURITHERM EP pressure-balancing basin mixer - Ref. 2445LEP

Connector	M1/2"
Technology	SECURITHERM EP mixer, Securitouch
Spout length	200mm
Flow rate	5 lpm
Temperature limiter	Yes
Finish	Chrome-plated
Norms	

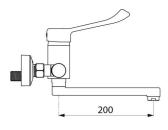


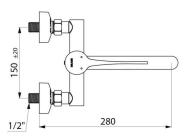


ADVANTAGES



Hygiene: smooth interior reduces bacteria





DELABIE

Repairability

